SIEMENS

Data sheet 3RT2015-1BB41



power contactor, AC-3e/AC-3, 7 A, 3 kW / 400 V, 3-pole, 24 V DC, auxiliary contacts: 1 NO, screw terminal, size: S00 $\,$

product brand name	SIRIUS
product designation	Power contactor
product type designation	3RT2
General technical data	
size of contactor	S00
product extension	
 function module for communication 	No
auxiliary switch	Yes
power loss [W] for rated value of the current	
 at AC in hot operating state 	0.6 W
 at AC in hot operating state per pole 	0.2 W
 without load current share typical 	4 W
type of calculation of power loss depending on pole	quadratic
insulation voltage	
 of main circuit with degree of pollution 3 rated value 	690 V
 of auxiliary circuit with degree of pollution 3 rated value 	690 V
surge voltage resistance	
of main circuit rated value	6 kV
of auxiliary circuit rated value	6 kV
maximum permissible voltage for protective separation between coil and main contacts according to EN 60947-1	400 V
shock resistance at rectangular impulse	
• at DC	6,7g / 5 ms, 4,2g / 10 ms
shock resistance with sine pulse	
• at DC	10,5g / 5 ms, 6,6g / 10 ms
mechanical service life (operating cycles)	
of contactor typical	30 000 000
 of the contactor with added electronically optimized auxiliary switch block typical 	5 000 000
 of the contactor with added auxiliary switch block typical 	10 000 000
reference code according to IEC 81346-2	Q
Substance Prohibitance (Date)	10/01/2009
Weight	0.291 kg
Ambient conditions	
installation altitude at height above sea level maximum	2 000 m
ambient temperature	
 during operation 	-25 +60 °C
during storage	-55 +80 °C
relative humidity minimum	10 %
relative humidity at 55 °C according to IEC 60068-2-30 maximum	95 %

Environmental Product Declaration(CPCP) Signature State	Environmental footprint	
Section 1988		Yes
djobal varming potential (CO2 eq) during operation 192 kg djobal varming potential (CO2 eq) after end of life -0.305 kg		·
Committee of poles for main current circuit 3 3 3 3 3 3 3 3 3		į
Number of poles for main current circuit 3		J
number of poles for main current circuit 3 number of NO contacts for main contacts 3 soperating voltage 4 nt AC-3 rated value maximum 690 V ent AC-3 rated value maximum 690 V operational current 4 at AD V at ambient temperature 40 °C rated value ** at AC-1 4 at 400 V at ambient temperature 40 °C rated value ** at AC-1 4 at 400 V at ambient temperature 40 °C rated value ** at AC-3 ** at 400 V at ambient temperature 60 °C rated value ** at AC-3 ** at 400 V rated value ** at AC-3 ** at 400 V rated value ** at AC-3 ** at 400 V rated value ** at AC-3 ** at 400 V rated value ** at AC-3 ** at 400 V rated value ** at AC-3 ** at 400 V rated value ** at AC-3 ** at 400 V rated value ** at AC-3 ** at 400 V rated value ** at AC-3 ** at 400 V rated value ** at AC-3 ** at AC		oloco ng
Description of NO contacts for main contacts 3		3
operations of AC-3 rated value maximum	· · · · · · · · · · · · · · · · · · ·	
		. •
• et AC-3e rated value maximum operational current • at AC-1 4 400 V at ambient temperature 40 °C rated value - up to 690 V at ambient temperature 60 °C rated value - up to 690 V at ambient temperature 60 °C rated value • at AC-3 - at 400 V rated value • at AC-3 - at 400 V rated value • at AC-3 - at 400 V rated value • at AC-3 - at 400 V rated value • at AC-3 - at 400 V rated value - at 690 V rated value - at 600 V rated value - at AC-3 up to 690 V totad value - at AC-3 up to 690 V totad value - at AC-3 up to 690 V totad value - at AC-3 up to 590 V totad value - at AC-3 up to 590 V for current peak value n=20 rated value - up to 200 V for current peak value n=20 rated value - up to 500 V for current peak value n=20 rated value - up to 500 V for current peak value n=20 rated value - up to 500 V for current peak value n=30 rated value - up to 500 V for current peak value n=30 rated value - up to 500 V for current peak value n=30 rated value - up to 500 V for current peak value n=30 rated value - up to 500 V for current peak value n=30 rated value - up to 500 V for current peak value n=30 rated value - up to 500 V for current peak value n=30 rated value - up to 500 V for current peak value n=30 rated value - up to 500 V for current peak value n=30 rated value - up to 500 V for current peak value n=30 rated value - up to 500 V for current peak value n=30 rated value - up to 500 V for current peak value n=30 rated value - up to 500 V for current peak value n=30 rated value - up to 500 V for current peak value n=30 rated value - up to 500 V for current peak value n=30 rated value - at 600 V rated valu		690 V
operational current		
at AC-1 at 400 V at ambient temperature 40 °C rated value at AC-1 — up to 690 V at ambient temperature 40 °C rated value — up to 690 V at ambient temperature 60 °C rated value — up to 690 V at ambient temperature 60 °C rated value at AC-3 — at 400 V rated value — at 590 V rated value — at 690 V rated value — up to 230 V for current peak value n=20 rated value — up to 230 V for current peak value n=20 rated value — up to 500 V for current peak value n=20 rated value — up to 500 V for current peak value n=20 rated value — up to 230 V for current peak value n=20 rated value — up to 230 V for current peak value n=30 rated value — up to 230 V for current peak value n=30 rated value — up to 500 V for current peak value n=30 rated value — up to 500 V for current peak value n=30 rated value — up to 500 V for current peak value n=30 rated value — up to 500 V for current peak value n=30 rated value — up to 500 V for current peak value n=30 rated value — up to 500 V for current peak value n=30 rated value — up to 500 V for current peak value n=30 rated value — up to 500 V for current peak value n=30 rated value — up to 500 V for current peak value n=30 rated value — up to 500 V for current peak value n=30 rated value — up to 500 V for current peak value n=30 rated value — up to 500 V for current peak value n=30 rated value — at 600 V rated value — at 600 V rated value — at 600 V rated value —		
18 A	 at AC-1 at 400 V at ambient temperature 40 °C rated value 	18 A
	— up to 690 V at ambient temperature 40 °C rated	18 A
- at 400 V rated value	— up to 690 V at ambient temperature 60 °C rated	16 A
- at 500 V rated value - at 690 V rated value - 4,9 A • at AC-3e - at 400 V rated value	• at AC-3	
at AG-3e	— at 400 V rated value	7 A
at AG-3e — at 400 V rated value — at 500 V rated value — at 690 V rated value — at 690 V rated value • at AC-4 at 400 V rated value • at AC-5 au pt 6 890 V rated value • at AC-5 bu pt 6 400 V rated value • at AC-5 bu pt 6 400 V rated value • at AC-5 au pt 6 800 V rated value — up to 230 V for current peak value n=20 rated value — up to 500 V for current peak value n=20 rated value — up to 690 V for current peak value n=20 rated value — up to 690 V for current peak value n=20 rated value • at AC-6a — up to 230 V for current peak value n=30 rated value • at AC-6a — up to 230 V for current peak value n=30 rated value — up to 500 V for current peak value n=30 rated value — up to 500 V for current peak value n=30 rated value — up to 500 V for current peak value n=30 rated value — up to 500 V for current peak value n=30 rated value — up to 690 V for current peak value n=30 rated value — up to 690 V for current peak value n=30 rated value — up to 690 V for current peak value n=30 rated value — up to 690 V for current peak value n=30 rated value — up to 690 V for current peak value n=30 rated value — up to 690 V for current peak value n=30 rated value — up to 690 V for current peak value n=30 rated value — up to 690 V for current peak value n=30 rated value — up to 690 V for current peak value n=30 rated value — up to 690 V for current peak value n=30 rated value — up to 690 V for current peak value n=30 rated value — up to 690 V for current peak value n=30 rated value — up to 690 V for current peak value n=30 rated value — at 690 V rated value — at 690 V rated value — at 690 V rated value — at 600	— at 500 V rated value	6 A
at 400 V rated value at 500 V rated value at 500 V rated value at 600 V rated value at 600 V rated value at 600 V rated value at AC-5a up to 690 V rated value at AC-5a up to 230 V for current peak value n=20 rated value up to 400 V for current peak value n=20 rated value up to 500 V for current peak value n=20 rated value up to 500 V for current peak value n=20 rated value up to 690 V for current peak value n=20 rated value up to 690 V for current peak value n=30 rated value up to 500 V for current peak value n=30 rated value up to 500 V for current peak value n=30 rated value up to 500 V for current peak value n=30 rated value up to 690 V for current peak value n=30 rated value up to 690 V for current peak value n=30 rated value up to 690 V for current peak value n=30 rated value up to 690 V for current peak value n=30 rated value up to 690 V for current peak value n=30 rated value up to 690 V for current peak value n=30 rated value up to 690 V for current peak value n=30 rated value up to 690 V for current peak value n=30 rated value up to 690 V for current peak value n=30 rated value up to 690 V for current peak value n=30 rated value up to 690 V for current peak value n=30 rated value up to 690 V for current peak value n=30 rated value up to 690 V for current peak value n=30 rated value up to 690 V for current peak value n=30 rated value up to 690 V for current peak value n=30 rated value up to 690 V for current peak value n=30 rated value up to 690 V for current peak value up to 690 V for current pe	— at 690 V rated value	4.9 A
at 500 V rated value at 690 V rated value at 690 V rated value at 690 V rated value at 14 AC-5 au pt 0 690 V rated value at 14 AC-5 up to 400 V rated value at 14 AC-5 up to 400 V rated value at 14 AC-8 au pt 0 230 V for current peak value n=20 rated value up to 230 V for current peak value n=20 rated value up to 500 V for current peak value n=20 rated value up to 690 V for current peak value n=20 rated value up to 690 V for current peak value n=30 rated value up to 500 V for current peak value n=30 rated value up to 500 V for current peak value n=30 rated value up to 500 V for current peak value n=30 rated value up to 500 V for current peak value n=30 rated value up to 500 V for current peak value n=30 rated value up to 500 V for current peak value n=30 rated value up to 500 V for current peak value n=30 rated value up to 690 V for current peak value n=30 rated value	• at AC-3e	
at AC-4 at 400 V rated value at AC-5a up to 690 V rated value at AC-5a up to 690 V rated value at AC-5a up to 690 V rated value at AC-5a at AC-5a — up to 230 V for current peak value n=20 rated value — up to 500 V for current peak value n=20 rated value — up to 500 V for current peak value n=20 rated value — up to 500 V for current peak value n=20 rated value — up to 500 V for current peak value n=20 rated value — up to 500 V for current peak value n=30 rated value — up to 500 V for current peak value n=30 rated value — up to 500 V for current peak value n=30 rated value — up to 500 V for current peak value n=30 rated value — up to 500 V for current peak value n=30 rated value — up to 690 V for current peak value n=30 rated value — up to 690 V for current peak value n=30 rated value — up to 690 V for current peak value n=30 rated value — up to 690 V for current peak value n=30 rated value — up to 690 V for current peak value n=30 rated value — at 600 V rated value 3	— at 400 V rated value	
at AC-4 at 400 V rated value at AC-5a up to 690 V rated value at AC-5a up to 690 V rated value at AC-6a at AC-6a aup to 230 V for current peak value n=20 rated value aup to 500 V for current peak value n=20 rated value aup to 500 V for current peak value n=20 rated value aup to 500 V for current peak value n=20 rated value aup to 500 V for current peak value n=20 rated value aup to 500 V for current peak value n=20 rated value aup to 500 V for current peak value n=30 rated value aup to 500 V for current peak value n=30 rated value aup to 500 V for current peak value n=30 rated value aup to 500 V for current peak value n=30 rated value aup to 500 V for current peak value n=30 rated value aup to 500 V for current peak value n=30 rated value aup to 500 V for current peak value n=30 rated value aup to 500 V for current peak value n=30 rated value aup to 500 V for current peak value n=30 rated value aut 400 V rated value aut 100 V rated value aut 20 V rated value aut 20 V rated value aut 400 V rate	— at 500 V rated value	6 A
■ at AC-5a up to 690 V rated value ■ at AC-6b up to 400 V rated value ■ at AC-6a — up to 230 V for current peak value n=20 rated value — up to 400 V for current peak value n=20 rated value — up to 690 V for current peak value n=20 rated value — up to 690 V for current peak value n=20 rated value ■ up to 690 V for current peak value n=30 rated value ● at AC-6a — up to 230 V for current peak value n=30 rated value — up to 400 V for current peak value n=30 rated value — up to 500 V for current peak value n=30 rated value — up to 500 V for current peak value n=30 rated value — up to 690 V for current peak value n=30 rated value — up to 690 V for current peak value n=30 rated value — up to 690 V for current peak value n=30 rated value — up to 690 V for current peak value n=30 rated value — at 1400 V rated value ■ at 690 V rated value ■ at 690 V rated value ■ at 1 current path at DC-1 — at 24 V rated value — at 110 V rated value — at 220 V rated value — at 220 V rated value — at 220 V rated value — at 240 V r	— at 690 V rated value	
at AC-5b up to 400 V rated value at AC-6a — up to 230 V for current peak value n=20 rated value — up to 500 V for current peak value n=20 rated value — up to 500 V for current peak value n=20 rated value — up to 500 V for current peak value n=20 rated value — up to 690 V for current peak value n=30 rated value • at AC-6a — up to 230 V for current peak value n=30 rated value — up to 400 V for current peak value n=30 rated value — up to 500 V for current peak value n=30 rated value — up to 690 V for current peak value n=30 rated value — up to 690 V for current peak value n=30 rated value — up to 690 V for current peak value n=30 rated value — up to 690 V for current peak value n=30 rated value — up to 690 V for current peak value n=30 rated value — up to 690 V for current peak value n=30 rated value — up to 690 V for current peak value n=30 rated value — operational current for approx. 200000 operating cycles at AC-4 • at 400 V rated value • at 690 V rated value • at 1 current path at DC-1 — at 24 V rated value — at 110 V rated value — at 60 V rated value — at 440 V rated value — at 440 V rated value — at 600 V rated value — at 600 V rated value — at 600 V rated value — at 24 V rated value — at 20 V rated value — at		
at AC-6a — up to 230 V for current peak value n=20 rated value — up to 500 V for current peak value n=20 rated value — up to 690 V for current peak value n=20 rated value — up to 690 V for current peak value n=20 rated value — up to 230 V for current peak value n=30 rated value • at AC-6a — up to 400 V for current peak value n=30 rated value — up to 500 V for current peak value n=30 rated value — up to 500 V for current peak value n=30 rated value — up to 690 V for current peak value n=30 rated value — up to 690 V for current peak value n=30 rated value — up to 690 V for current peak value n=30 rated value — up to 690 V for current peak value n=30 rated value — up to 690 V for current peak value n=30 rated value — operational current for approx. 200000 operating cycles at AC-4 • at 400 V rated value • at 690 V rated value • at 1 current path at DC-1 — at 24 V rated value — at 60 V rated value — at 110 V rated value — at 220 V rated value — at 600 V rated value	•	
- up to 230 V for current peak value n=20 rated value - up to 400 V for current peak value n=20 rated value - up to 500 V for current peak value n=20 rated value - up to 690 V for current peak value n=20 rated value • at AC-6a - up to 230 V for current peak value n=30 rated value - up to 500 V for current peak value n=30 rated value - up to 500 V for current peak value n=30 rated value - up to 500 V for current peak value n=30 rated value - up to 500 V for current peak value n=30 rated value - up to 690 V for current peak value n=30 rated value - up to 690 V for current peak value n=30 rated value - up to 690 V for current peak value n=30 rated value - up to 690 V for current peak value n=30 rated value minimum cross-section in main circuit at maximum AC-1 rated value operational current for approx. 200000 operating cycles at AC-4 • at 400 V rated value • at 690 V rated value • at 1 current path at DC-1 - at 24 V rated value - at 60 V rated value - at 60 V rated value - at 600 V rated value - at 440 V rated value - at 600 V rated value - at 440 V rated value - at 24 V rated value - at 25 A - at 110 V rated value - at 20 V rated value - at 440 V rated value	•	5.8 A
up to 400 V for current peak value n=20 rated value up to 500 V for current peak value n=20 rated value up to 690 V for current peak value n=20 rated value at AC-6a up to 230 V for current peak value n=30 rated value up to 400 V for current peak value n=30 rated value up to 500 V for current peak value n=30 rated value up to 690 V for current peak value n=30 rated value up to 690 V for current peak value n=30 rated value up to 690 V for current peak value n=30 rated value up to 690 V for current peak value n=30 rated value up to 690 V for current peak value n=30 rated value value minimum cross-section in main circuit at maximum AC-1 rated value operational current for approx. 200000 operating cycles at AC-4 at 400 V rated value at 400 V rated value at 24 V rated value at 24 V rated value at 400 V rated value at 600 V rated value at 24 V rated value at 200 V rated val		
up to 500 V for current peak value n=20 rated value up to 690 V for current peak value n=20 rated value up to 690 V for current peak value n=30 rated value up to 400 V for current peak value n=30 rated value up to 500 V for current peak value n=30 rated value up to 500 V for current peak value n=30 rated value up to 690 V for current peak value n=30 rated value up to 690 V for current peak value n=30 rated value up to 690 V for current peak value n=30 rated value up to 690 V for current peak value n=30 rated value up to 690 V for current peak value n=30 rated value at 400 V rated value at 690 V rated value at 690 V rated value at 24 V rated value at 24 V rated value at 60 V rated value at 600 V rated value at 100 V rated value at 24 V rated value at 200 V rated value	·	
- up to 690 V for current peak value n=20 rated value • at AC-6a - up to 230 V for current peak value n=30 rated value - up to 500 V for current peak value n=30 rated value - up to 500 V for current peak value n=30 rated value - up to 690 V for current peak value n=30 rated value - up to 690 V for current peak value n=30 rated value 2.5 A - up to 690 V for current peak value n=30 rated value 2.5 A - up to 690 V for current peak value n=30 rated value 2.5 mm² value minimum cross-section in main circuit at maximum AC-1 rated value 2.5 mm² 2.5 mm² value operational current for approx. 200000 operating cycles at AC-4 • at 400 V rated value 1.8 A operational current • at 1 current path at DC-1 - at 24 V rated value 15 A - at 10 V rated value 15 A - at 110 V rated value 1.5 A - at 420 V rated value 0.6 A - at 440 V rated value 0.42 A • with 2 current paths in series at DC-1 - at 24 V rated value 15 A • at 10 V rated value 15 A • at 10 V rated value 15 A • at 60 V rated value 15 A • at 10 V rated value 15 A • with 2 current paths in series at DC-1 - at 220 V rated value 15 A • at 110 V rated value 15 A • at 110 V rated value 15 A • at 120 V rated value 15 A • at 120 V rated value 15 A • at 140 V rated value 15 A	·	
• at AC-6a — up to 230 V for current peak value n=30 rated value — up to 400 V for current peak value n=30 rated value — up to 500 V for current peak value n=30 rated value — up to 690 V for current peak value n=30 rated value — up to 690 V for current peak value n=30 rated value — up to 690 V for current peak value n=30 rated value minimum cross-section in main circuit at maximum AC-1 rated value operational current for approx. 200000 operating cycles at AC-4 • at 400 V rated value • at 690 V rated value • at 1 current path at DC-1 — at 24 V rated value — at 60 V rated value 15 A — at 10 V rated value 15 A — at 220 V rated value 0.6 A — at 440 V rated value 0.42 A • with 2 current paths in series at DC-1 — at 24 V rated value — at 60 V rated value 15 A — at 100 V rated value 15 A — at 100 V rated value 9.42 A • with 2 current paths in series at DC-1 — at 24 V rated value — at 60 V rated value 9.42 A • with 2 current paths in series at DC-1 — at 24 V rated value — at 60 V rated value 9.42 A • with 2 current paths in series at DC-1 — at 220 V rated value — at 60 V rated value 9.42 A • with 2 current paths in series at DC-1 — at 24 V rated value 9.42 A • with 2 current paths in series at DC-1 — at 20 V rated value 9.44 A 9.44 A 9.45 A 9.46 A 9.47 A 9.48 A 9.49 A 9.49 A 9.40 A 9.4		
up to 400 V for current peak value n=30 rated value up to 500 V for current peak value n=30 rated value up to 690 V for current peak value n=30 rated value up to 690 V for current peak value n=30 rated value minimum cross-section in main circuit at maximum AC-1 rated value operational current for approx. 200000 operating cycles at AC-4 • at 400 V rated value • at 690 V rated value at 24 V rated value at 60 V rated value at 440 V rated value at 600 V rated value at 24 V rated value at 25 A 2.5 mm² 2.6 A 2.6 A 4.7 A 2.5 mm² 2.6 A 4.8 A 4.8 A 4.9 A 4.9 A 4.9 V rated value at 200 V rated value at 440 V rated value	·	3.0 A
up to 500 V for current peak value n=30 rated value up to 690 V for current peak value n=30 rated value minimum cross-section in main circuit at maximum AC-1 rated value operational current for approx. 200000 operating cycles at AC-4 • at 400 V rated value • at 690 V rated value at 24 V rated value at 60 V rated value at 110 V rated value at 440 V rated value at 440 V rated value at 600 V rated value at 24 V rated value at 220 V rated value at 24 V rated value at 40 V rated value at 440 V rated value -	 up to 230 V for current peak value n=30 rated value 	2.7 A
	 up to 400 V for current peak value n=30 rated value 	2.7 A
minimum cross-section in main circuit at maximum AC-1 rated value operational current for approx. 200000 operating cycles at AC-4 • at 400 V rated value • at 690 V rated value • at 1 current path at DC-1 — at 24 V rated value — at 60 V rated value — at 110 V rated value — at 220 V rated value — at 440 V rated value — at 440 V rated value — at 600 V rated value • with 2 current paths in series at DC-1 — at 24 V rated value — at 60 V rated value	·	2.5 A
value operational current for approx. 200000 operating cycles at AC-4 • at 400 V rated value 2.6 A • at 690 V rated value 1.8 A operational current • at 1 current path at DC-1		
AC-4 ● at 400 V rated value 2.6 A ● at 690 V rated value 1.8 A Operational current ● at 1 current path at DC-1 15 A — at 24 V rated value 15 A — at 60 V rated value 1.5 A — at 110 V rated value 0.6 A — at 440 V rated value 0.42 A — at 600 V rated value 0.42 A ● with 2 current paths in series at DC-1 15 A — at 24 V rated value 15 A — at 60 V rated value 15 A — at 110 V rated value 15 A — at 110 V rated value 8.4 A — at 220 V rated value 1.2 A — at 440 V rated value 0.6 A	value	2.5 mm ²
● at 690 V rated value operational current ● at 1 current path at DC-1 — at 24 V rated value — at 60 V rated value 15 A — at 110 V rated value 1.5 A — at 220 V rated value 0.6 A — at 440 V rated value 0.42 A ● with 2 current paths in series at DC-1 — at 24 V rated value 15 A ■ at 20 V rated value 15 A ■ at 20 V rated value 15 A ■ at 24 V rated value 15 A — at 20 V rated value 15 A — at 20 V rated value 15 A — at 110 V rated value 15 A — at 110 V rated value 15 A — at 440 V rated value 0.6 A	AC-4	2.6.Δ
operational current • at 1 current path at DC-1		
 at 1 current path at DC-1 at 24 V rated value at 60 V rated value at 110 V rated value at 220 V rated value at 440 V rated value at 600 V rated value at 600 V rated value at 600 V rated value with 2 current paths in series at DC-1 at 24 V rated value at 60 V rated value at 110 V rated value at 110 V rated value at 220 V rated value at 24 V rated value at 24 V rated value at 440 V rated value 60 A 		
- at 24 V rated value 15 A - at 60 V rated value 1.5 A - at 110 V rated value 1.5 A - at 220 V rated value 0.6 A - at 440 V rated value 0.42 A • with 2 current paths in series at DC-1 - at 24 V rated value 15 A - at 60 V rated value 15 A - at 60 V rated value 15 A - at 110 V rated value 15 A - at 120 V rated value 15 A - at 120 V rated value 1.2 A - at 440 V rated value 1.2 A - at 440 V rated value 0.6 A	•	
- at 60 V rated value 15 A - at 110 V rated value 1.5 A - at 220 V rated value 0.6 A - at 440 V rated value 0.42 A - at 600 V rated value 0.42 A • with 2 current paths in series at DC-1 - at 24 V rated value 15 A - at 60 V rated value 15 A - at 110 V rated value 8.4 A - at 220 V rated value 1.2 A - at 440 V rated value 0.6 A		15 A
- at 110 V rated value 1.5 A - at 220 V rated value 0.6 A - at 440 V rated value 0.42 A - at 600 V rated value 0.42 A • with 2 current paths in series at DC-1 - at 24 V rated value 15 A - at 60 V rated value 15 A - at 110 V rated value 8.4 A - at 220 V rated value 1.2 A - at 440 V rated value 0.6 A		
 — at 220 V rated value — at 440 V rated value — at 600 V rated value • with 2 current paths in series at DC-1 — at 24 V rated value — at 60 V rated value — at 110 V rated value — at 220 V rated value — at 440 V rated value 		
 — at 440 V rated value — at 600 V rated value • with 2 current paths in series at DC-1 — at 24 V rated value — at 60 V rated value — at 110 V rated value — at 220 V rated value — at 440 V rated value — at 440 V rated value 		
 — at 600 V rated value • with 2 current paths in series at DC-1 — at 24 V rated value — at 60 V rated value — at 110 V rated value — at 220 V rated value — at 440 V rated value — at 440 V rated value 		
— at 24 V rated value 15 A — at 60 V rated value 15 A — at 110 V rated value 8.4 A — at 220 V rated value 1.2 A — at 440 V rated value 0.6 A	— at 600 V rated value	0.42 A
— at 24 V rated value 15 A — at 60 V rated value 15 A — at 110 V rated value 8.4 A — at 220 V rated value 1.2 A — at 440 V rated value 0.6 A	• with 2 current paths in series at DC-1	
— at 110 V rated value 8.4 A — at 220 V rated value 1.2 A — at 440 V rated value 0.6 A	-	15 A
 at 220 V rated value at 440 V rated value 0.6 A 	— at 60 V rated value	15 A
— at 440 V rated value 0.6 A	— at 110 V rated value	8.4 A
	— at 220 V rated value	1.2 A
— at 600 V rated value 0.5 A	— at 440 V rated value	0.6 A
	— at 600 V rated value	0.5 A

with 3 current paths in series at DC-1	
— at 24 V rated value	15 A
— at 60 V rated value	15 A
— at 110 V rated value	15 A
— at 220 V rated value	15 A
— at 440 V rated value	0.9 A
— at 600 V rated value	0.7 A
• at 1 current path at DC-3 at DC-5	
— at 24 V rated value	15 A
— at 60 V rated value	0.35 A
 with 2 current paths in series at DC-3 at DC-5 	
— at 24 V rated value	15 A
— at 60 V rated value	3.5 A
— at 110 V rated value	0.25 A
 with 3 current paths in series at DC-3 at DC-5 	
— at 24 V rated value	15 A
— at 60 V rated value	15 A
— at 110 V rated value	15 A
— at 220 V rated value	1.2 A
— at 440 V rated value	0.14 A
— at 600 V rated value	0.14 A
operating power	
• at AC-3	
— at 230 V rated value	1.5 kW
— at 400 V rated value	3 kW
— at 500 V rated value	3 kW
— at 690 V rated value	4 kW
• at AC-3e	
— at 230 V rated value	1.5 kW
— at 400 V rated value	3 kW
— at 500 V rated value	3 kW
— at 690 V rated value	4 kW
operating power for approx. 200000 operating cycles at AC-	
4	
at 400 V rated value	1.15 kW
at 690 V rated value	1.15 kW
operating apparent power at AC-6a	
• up to 230 V for current peak value n=20 rated value	1.5 kVA
• up to 400 V for current peak value n=20 rated value	2.7 kVA
• up to 500 V for current peak value n=20 rated value	3.3 kVA
• up to 690 V for current peak value n=20 rated value	4.3 kVA
operating apparent power at AC-6a	
up to 230 V for current peak value n=30 rated value	1 kVA
 up to 400 V for current peak value n=30 rated value 	1.8 kVA
 up to 500 V for current peak value n=30 rated value 	2.2 kVA
• up to 690 V for current peak value n=30 rated value	2.9 kVA
short-time withstand current in cold operating state up to	
40 °C	
 limited to 1 s switching at zero current maximum 	120 A; Use minimum cross-section acc. to AC-1 rated value
 limited to 5 s switching at zero current maximum 	86 A; Use minimum cross-section acc. to AC-1 rated value
 limited to 10 s switching at zero current maximum 	67 A; Use minimum cross-section acc. to AC-1 rated value
 limited to 30 s switching at zero current maximum 	52 A; Use minimum cross-section acc. to AC-1 rated value
 limited to 60 s switching at zero current maximum 	43 A; Use minimum cross-section acc. to AC-1 rated value
no-load switching frequency	
• at DC	10 000 1/h
operating frequency	
• at AC-1 maximum	1 000 1/h
• at AC-2 maximum	750 1/h
• at AC-3 maximum	750 1/h
• at AC-3e maximum	750 1/h
• at AC-4 maximum	250 1/h

Control circuit/ Control		
type of voltage of the control supply voltage	DC	
control supply voltage at DC rated value	24 V	
operating range factor control supply voltage rated value of magnet coil at DC		
initial value	0.8	
full-scale value	1.1	
closing power of magnet coil at DC	4 W	
holding power of magnet coil at DC	4 W	
closing delay		
• at DC	30 100 ms	
opening delay		
• at DC	7 13 ms	
arcing time	10 15 ms	
control version of the switch operating mechanism Auxiliary circuit	Standard A1 - A2	
	1	
number of NO contacts for auxiliary contacts instantaneous contact	1	
operational current at AC-12 maximum	10 A	
operational current at AC-15	40.4	
at 230 V rated value at 400 V rated value	10 A 3 A	
 at 400 V rated value at 500 V rated value 	3 A 2 A	
at 500 V rated value at 690 V rated value	1A	
operational current at DC-12		
at 24 V rated value	10 A	
at 48 V rated value	6 A	
• at 60 V rated value	6 A	
at 110 V rated value	3 A	
• at 125 V rated value	2 A	
• at 220 V rated value	1 A	
• at 600 V rated value	0.15 A	
operational current at DC-13		
• at 24 V rated value	10 A	
• at 48 V rated value	2 A	
• at 60 V rated value	2 A	
• at 110 V rated value	1 A	
• at 125 V rated value	0.9 A	
• at 220 V rated value	0.3 A	
at 600 V rated value	0.1 A	
contact reliability of auxiliary contacts	1 faulty switching per 100 million (17 V, 1 mA)	
UL/CSA ratings		
full-load current (FLA) for 3-phase AC motor		
at 480 V rated value	4.8 A	
at 600 V rated value	6.1 A	
yielded mechanical performance [hp]		
for single-phase AC motor— at 110/120 V rated value	0.25 hp	
— at 110/120 V rated value — at 230 V rated value	0.25 hp 0.75 hp	
for 3-phase AC motor	0.1 O TIP	
— at 200/208 V rated value	1.5 hp	
— at 220/230 V rated value	2 hp	
— at 460/480 V rated value	3 hp	
— at 575/600 V rated value	5 hp	
contact rating of auxiliary contacts according to UL	A600 / Q600	
Short-circuit protection		
design of the miniature circuit breaker for short-circuit protection of the auxiliary circuit up to 230 V	C characteristic: 10 A; 0.4 kA	
design of the fuse link		
for short-circuit protection of the main circuit		
— with type of coordination 1 required	gG: 35A (690V,100kA), aM: 20A (690V,100kA), BS88: 35A (415V,80kA)	

— with type of assignment 2 required	gG: 20A (690V,100kA), aM: 16A (690V, 100kA), BS88: 20A (415V, 80kA)
for short-circuit protection of the auxiliary switch required	gG: 10 A (500 V, 1 kA)
nstallation/ mounting/ dimensions	
mounting position	+/-180° rotation possible on vertical mounting surface; can be tilted forward and backward by +/- 22.5° on vertical mounting surface
fastening method side-by-side mounting	Yes
fastening method	screw and snap-on mounting onto 35 mm DIN rail according to DIN EN 60715
height	58 mm
width	45 mm
depth	73 mm
required spacing	
with side-by-side mounting	
— forwards	10 mm
— upwards	10 mm
— downwards	10 mm
— at the side	0 mm
for grounded parts	
— forwards	10 mm
— upwards	10 mm
— at the side	6 mm
— downwards	10 mm
• for live parts	
— forwards	10 mm
— upwards	10 mm
— downwards	10 mm
— at the side	6 mm
onnections/ Terminals	
type of electrical connection	
for main current circuit	screw-type terminals
 for auxiliary and control circuit 	screw-type terminals
at contactor for auxiliary contacts	Screw-type terminals
of magnet coil	Screw-type terminals
type of connectable conductor cross-sections	
• for main contacts	
— solid	2x (0.5 1.5 mm²), 2x (0.75 2.5 mm²), 2x 4 mm²
— solid or stranded	2x (0,5 1,5 mm²), 2x (0,75 2,5 mm²), 2x 4 mm²
 finely stranded with core end processing 	2x (0.5 1.5 mm²), 2x (0.75 2.5 mm²)
 for AWG cables for main contacts 	2x (20 16), 2x (18 14), 2x 12
connectable conductor cross-section for main contacts	
• solid	0.5 4 mm²
• stranded	0.5 4 mm²
 finely stranded with core end processing 	0.5 2.5 mm²
connectable conductor cross-section for auxiliary contacts	
solid or stranded	0.5 4 mm²
• finely stranded with core end processing	0.5 2.5 mm²
type of connectable conductor cross-sections	
for auxiliary contacts	
— solid or stranded	2x (0.5 1.5 mm²), 2x (0.75 2.5 mm²), 2x 4 mm²
— finely stranded with core end processing	2x (0.5 1.5 mm²), 2x (0.75 2.5 mm²)
for AWG cables for auxiliary contacts	2x (20 16), 2x (18 14), 2x 12
AWG number as coded connectable conductor cross	
section	
• for main contacts	20 12
for auxiliary contacts	20 12
afety related data	
product function	
 mirror contact according to IEC 60947-4-1 	Yes; with 3RH29
 positively driven operation according to IEC 60947-5-1 	No
suitable for safety function	Yes
suitability for use safety-related switching OFF	Yes
service life maximum	20 a

test wear-related service life necessary	Yes
proportion of dangerous failures	
 with low demand rate according to SN 31920 	40 %
 with high demand rate according to SN 31920 	73 %
B10 value with high demand rate according to SN 31920	1 000 000
failure rate [FIT] with low demand rate according to SN 31920	100 FIT
ISO 13849	
device type according to ISO 13849-1	3
overdimensioning according to ISO 13849-2 necessary	Yes
IEC 61508	
safety device type according to IEC 61508-2	Type A
Electrical Safety	
protection class IP on the front according to IEC 60529	IP20
touch protection on the front according to IEC 60529	finger-safe, for vertical contact from the front
Approvals Certificates	

General Product Approval







Confirmation



<u>KC</u>

General	Product	Ap-
proval		

EMV

Test Certificates

Marine / Shipping





Special Test Certificate

Type Test Certificates/Test Report

Miscellaneous



Marine / Shipping













other

Railway

Dangerous goods

Environment

Miscellaneous

Confirmation

Special Test Certific-

Transport Information



Environmental Confirmations

Further information

Information on the packaging

https://support.industry.siemens.com/cs/ww/en/view/109813875

Information- and Downloadcenter (Catalogs, Brochures,...)

https://www.siemens.com/ic10

Industry Mall (Online ordering system)

https://mall.industry.siemens.com/mall/en/en/Catalog/product?mlfb=3RT2015-1BB41

Cax online generator

http://support.automation.siemens.com/WW/CAXorder/default.aspx?lang=en&mlfb=3RT2015-1BB41

 $Service \& Support \ (Manuals, Certificates, Characteristics, FAQs, ...)$

https://support.industry.siemens.com/cs/ww/en/ps/3RT2015-1BB41

Image database (product images, 2D dimension drawings, 3D models, device circuit diagrams, EPLAN macros, ...)

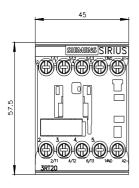
http://www.automation.siemens.com/bilddb/cax_de.aspx?mlfb=3RT2015-1BB41&lang=en

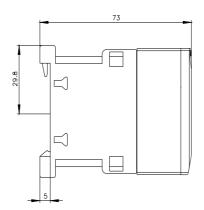
Characteristic: Tripping characteristics, I²t, Let-through current

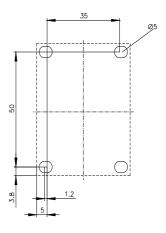
https://support.industry.siemens.com/cs/ww/en/ps/3RT2015-1BB41/char

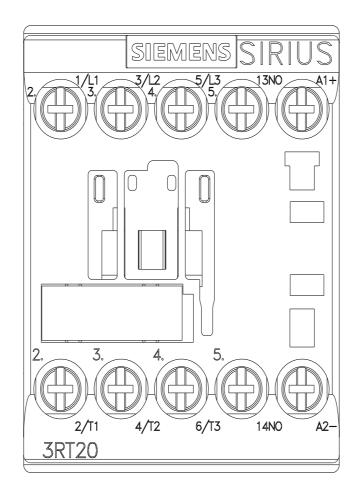
Further characteristics (e.g. electrical endurance, switching frequency)

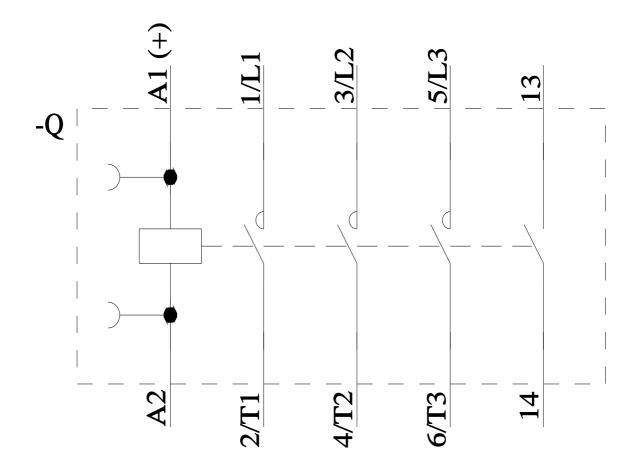
http://www.automation.siemens.com/bilddb/index.aspx?view=Search&mlfb=3RT2015-1BB41&objecttype=14&gridview=view1











last modified: 1/24/2025 🖸